



Spectral luminescent magnifier Regula 4177



The magnifier is intended for advanced authenticity verification of passports, ID cards, and other travel documents, visa stamps and seals, including but not limited to entry permits, banknotes, driver's licenses, vehicle registration certificates and other vehicle related documents, signatures and handwriting fragments, revenue and special stamps, securities and other documents with security features.



Regula 4177 is a compact USB device designed in a plastic body in the form of a computer mouse. The product power supply, control, displaying and processing images are carried out via a PC and <u>Regula Forensic Studio</u> software.

The magnifier can be used as a separate authenticity verification device or together with a light table <u>Regula 4167S</u>, an optical module <u>Regula 4178</u>, <u>information reference systems</u>.

Functionality

- · Obtaining and processing of images
- Examinations on different levels
 - protection of the document basis
 - security fibers, planchetes, security threads, holograms, foil stamping, pole feature, transparent vanish coating, etc.
 - printing methods
 - intaglio: texts, guiloche frames, rosettes and vignettes, microprinting, latent images and moire patterns, signs for the visually impaired, blind embossing, colour shifting ink, including OVI with embossing and latent images, etc.
 - *letterpress*: serial numbers, texts, barcodes, etc.
 - offset printing including Orlov and rainbow printing: texts, microprinting, moire patterns, background and anti-copy patterns, etc.
 - screen printing: security features with optically variable effects, etc.
 - perforation
 - physico-chemical protection
 - anti-Stokes luminescence
 - UV luminescence
 - IR luminescence
 - complex security features
 - security features with IR-metameric ink
 - special polymer coating of security laminates
 - metallized coating
 - laser engraving

Additional examination of

- fragments of document images depending on the degree of absorption or reflection of IR light
- document alterations such as erasure, etching etc.
- traces of signature forgery
- extraneous lines (do not originally belong to the examined object) that are performed with IR opaque inks
- blurred, crossed out entries, texts and images
- document mechanical defects such as cuts, tears, folds, etc.

Application

- · Border control and immigration services
- Customs authorities
- Law-enforcement agencies
- Forensic laboratories
- Financial institutions
- Other agencies and organizations authorized to check documents

Delivery set

• <u>Regula Forensic Studio</u> software for displaying video, device control, storing and processing of images



Light sources				
White	incident			
	oblique			
Ultraviolet incident 365 nm				
Infrared, nm		870		
		940		
	oblique	880		
	high-intensity	980		
High-intensity incident green 530 nm				

Imaging parameters		Model		
		4177	4177-5	
Sensor type		CMOS, 3,1 MP	CMOS, 5 MP	
Dynamic range, dB		61	70	
Resolution, ppi		4 700	5 900	
Colour model		RGB		
Colour depth, bit		24		
Frame size, pixels	Basic mode	1024×768	1296×972	
	HD	1280×720	1280×720	
	Full HD	1920×1080	1920×1080	
	Full Frame	2048×1536	2592×1944	
Field of view, mm		11,1×8,1	10,5×7,8	
Magnification, times, max		3,5		
Magnification for a 21 inch monitor, times		35-110	37-114	

Camera filters:

- IR low-pass with threshold, nm 660
- IR high-pass with threshold, nm 700

Connection interface — USB 2.0

Dimensions (length×width×height), mm, not more than — 94×62×52

Weight, kg, not more than - 0,2

Power supply voltage, V - 5

Power consumption, W, not more than -2,5

PC requirements

- Minimum configuration:
 - OS Microsoft Windows 10
 - processor Intel® Core™ i5 3.0 GHz
 - $\circ\,$ RAM, GB 4
 - $\circ\,$ minimum free disk space, GB 1

Regula Terensic science systems

- display resolution, pixels 1600×1200
- connection interface USB 2.0
- Recommended configuration:
 - OS Microsoft Windows 10
 - processor Intel[®] Core™ i7 3.4 GHz
 - RAM, GB 16
 - $\circ\,$ minimum free disk space, GB 1
 - display resolution, pixels 1920×1200 or higher
 - connection interface USB 2.0

Regula torenside science systems




White top light 1x



White top light 3x






White top light 5x

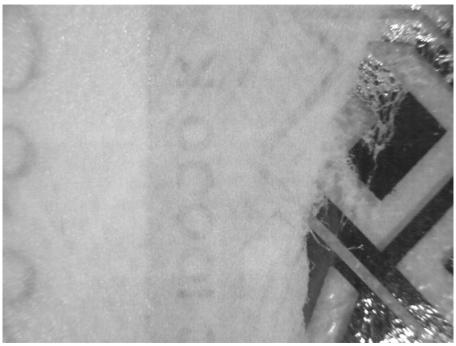


White oblique light 1x

Regula torensic science systems



Ultraviolet top light (365 nm) 1x



Infrared top light (870 nm) 1x

Regula torensic/science systems



Infrared top light (940 nm) 1x

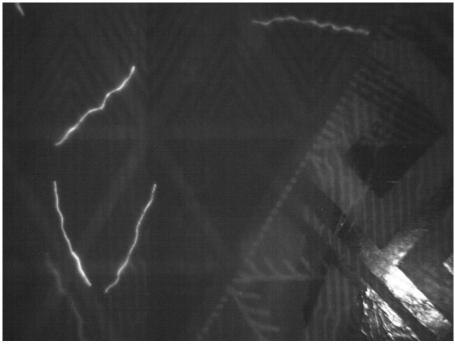


Infrared oblique light (880 nm) 1x

Regula Torensig ecience systems



High-intensity Infrared light (980 nm) 1x



High-intensity top green (530 nm) 1x